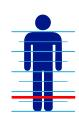


### **Oneida County**

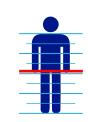
Mohawk Valley Community Action Agency, Inc.

www.mvcaa.com

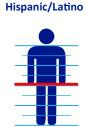
## Race & **Poverty**



White



**African American** 



13.3% (25,856)

45.3% (5,184)

44.9% (4,366)

9882 River Road Utica. NY 13502 315.624.9930

### **County Population:** 233,856

Population for whom poverty status is determined:

Overall

221,611

Population Under 18 49,311

Population 25 & Over 153,294

Population over 65 36,757

### **Living In Poverty**

**Individuals** 

17.0% 37,575 Children (Under 18)

> 26.1% 12,862

Adults 25+

13.0% 19,874

Senior Citizens 65+

9.2% 3,380

## **Education** & Poverty

Adult Population 25+ - 153,294



#### **Educational Attainment**

No Degree

12.0% (18,450) Total

33.1% (6,107) **Living in Poverty**  **High School** 

32.2% (49,376) Total

15.1% (7,458) **Living in Poverty**  Associate

31.7% (48,548) Total

10.8% (5,236) **Living in Poverty**  **Bachelors or Higher** 

24.1% (36,920) Total

2.9% (1,073) **Living in Poverty** 



## Employment & Poverty

Unemployment Rate December 2014

Median Income

\$33,062

**Median Income** w/High School Diploma \$26,035

**Living Wage for** 1 Adult, 1 Child Household \$20.16

**Hourly Wage for** FMR, 2 BR **Apartment** \$14.98

# Health



Unemployed 24.7%

Free/Reduced **Lunch Program** 

## Gender & Poverty **High School Diploma**

Only



\$31,173



Median

Income \$21,708

Median **Income** 

US Poverty Rate: 15.9% • NYS Poverty Rate: 15.9%

40.7%

Of Those Families with

Female Heads of Household

and Children Present

**Live in Poverty**